

# **AquFlow – Chemical Metering Pumps**

## Hydraulic Diaphragm & Solenoid





## History – AquFlow (Formerly Hydroflo)

- Founded in 1972 in Pennsylvania
- Quickly earned the reputation for high quality and durable design
- Added different sizes and material to offer a complete range
- Acquired by Penn Process Technology in 1995 after the owner retired
- Acquired by Nikkiso in 2000 who sought to use it to gain entry into US markets
- Nikkiso promoted their own line Milflo using channels and facilities
- Precision Flow Technologies Inc. bought the pump line in 2007
- Moved Manufacturing to Irvine, California and Re-Launched as AquFlow





# Hydroflo is now AquFlow

#### What's Changed ?

The Gold Standard in Metering Pump Technology

- New State of the Art manufacturing facility in Irvine, California
- Invested in additional inventory for quick deliveries for parts & pumps
- Added in-house machining, welding and fabrication equipment to offer customized pumps & systems
- Put together a customer centric team with decades of combined industry experience

### What's the Same ?

- Retained the same proven durable design that gives consistent accurate performance for decades in the field
- Retained key members of the original engineering team
- Same US based suppliers who have been key to Hydroflo's success
- Commitment to build on reputation gained over 40 years







# Lean Manufacturing Re-Defined

 All Casting, Forging and Molding operations with strategic partners using AquFlow's tools, molds and fixtures

 Production Machining operations at low cost centers within USA using AquFlow's design and fixtures.

 Some key parts are kept always in-stock by the vendors to be quickly machined to various configurations.

• This unique set-up is facilitated mainly due to our modular (Leggo Block) design for all our pumps, S1000 – S4000.

 This small foot print not only reduces the overhead but it also reduces the lead times.





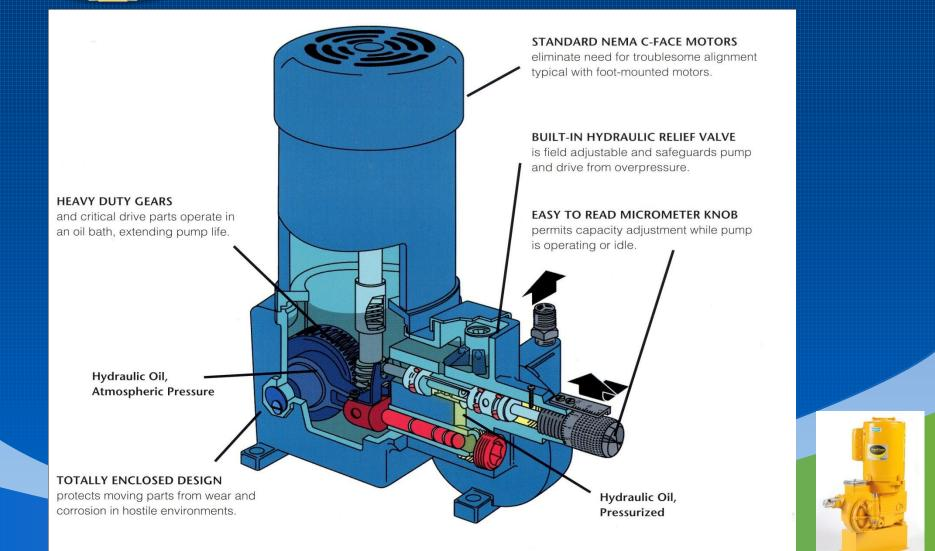
# AquFlow Quality – A Way of life

- Quality starts with the design and rigorous testing of each component
- Every part that is received in the inventory is inspected and recorded
- Traceability maintained from the largest casting to the smallest O-ring
- Empowered employees to shut down process at the slightest hint
- No Compromise attitude when it comes to quality
- All major vendors are domestic, hence better handle on their quality
- Vendors are partners in this quality process
- Constant effort to improve manufacturing and testing processes
- Pumps tested for performance and hydraulic pressure held > 30 min.
- Complete records maintained for every unit sold since 1972
- The result is the durability of pumps that last for decades





# AquFlow Technology Advantage



AguFlow

The Gold Standard in Metering Pump Technology




# **AquFlow Working Principle**

#### CLICK TO VIEW VIDEO



# **AquFlow Standards**

- NEMA Electrical components
- UL / CSA / CE motors available
- API 675 compliance for Oil & Gas
- Hydraulic Institute Standards applied
- CE self certification available
- Traceability of all parts up to poured metal for castings available upon request
- Comply with OSHA safety standards
- Comply with EPA emission standards





# **AquFlow – The New Facility**

- Larger Facility at over 10,000 sq. ft
- Prime location, middle of business district
- Close to Air port and transportation hubs
- State of the Art Facility & Equipment
- More In-house capabilities
- Layout emphasis on consistent quality
- Room to Grow



# **Key People at AquFlow**















# **AquFlow – Product Line**

#### Hydraulic Diaphragm Pumps:

- Advanced design of hydraulically balanced diaphragm metering pumps
- Flow Rates from 0-3500 Gallons Per Hour and pressure up to 5,000 psi
- Corrosion resistant materials including 316 Stainless Steel, Alloy 20, Hastelloy C, PVC, PVDF, PTFE etc.

#### **Solenoid Pumps:**

- New line of Solenoid diaphragm metering pumps
- Solenoid range available in Polypropylene, PVC, PVDF, 316 SS and PTFE
- Flow rate up to 20 GPH and pressure up to 300 psi

#### Accessories & Complete Pump Systems







#### AquFlow The Gold Standard In Metering Pump Technology

# **AquFlow – Hydraulic Pump Line**

<u>Series 1000</u>	<u>Series 2000</u>	<u>Series 3000</u>	<u>Series 4000</u>
0 – 123 GPH (465 LPH)	0 – 224 GPH (850 LPH)	0 – 964 GPH (3,650 LPH)	0 – 3,500 GPH (13,250 LPH)
0 – 4,000 PSI (275 Bars)	0 – 1,800 PSI (125 Bars)	0 – 675 PSI (125 Bars)	0 – 3,500 PSI (125 Bars)
Liquid End Materials: 316 Stainless Steel PVC Alloy 20 PVDF Hastelloy C	Liquid End Materials: 316 Stainless Steel PVC Alloy 20 PVDF Hastelloy C	Liquid End Materials: 316 Stainless Steel PVC Alloy 20 PVDF Hastelloy C	Liquid End Materials: 316 Stainless Steel PVC Alloy 20 PVDF Hastelloy C
Controls: Electronic Capacity Adj. Pneumatic Capacity Adj.	Controls: Electronic Capacity Adj. Pneumatic Capacity Adj.	Controls: Electronic Capacity Adj. Pneumatic Capacity Adj.	Controls: Electronic Capacity Adj. Pneumatic Capacity Adj.
Options: Simplex or Duplex Degassing Valve Tubular Diapgragm Leak Detection Low NPSH liquid ends	Options: Simplex or Duplex Degassing Valve Tubular Diapgragm Leak Detection Low NPSH liquid ends	Options: Simplex or Duplex Degassing Valve Tubular Diapgragm Leak Detection	Options: Simplex or Duplex Degassing Valve Tubular Diapgragm Leak Detection

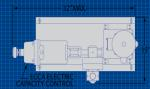
## Series 1000 – Features & Range



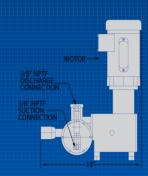
The Gold Standard in Metering Pump Technolog

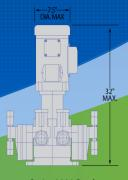
## Series 2000 – Features & Range

	Model Number <sup>1</sup>	Flow	Pressure	Speed	Plunger	Connection	
		(GPH)	(psig)	(SPM)	Diameter	(NPT)	
	CD3T 0529-XX014	Inder         (GPH)         (psig)         (SPM)         Diameter           •XX014         2.95         29         58         78           •XX014         5.90         1.800         97         5/8"           •XX014         11.90         1.800         1117         5/8"           •XX014         19.50         140         140           •XX014         19.50         191         7/8"           •XX014         19.50         117         3/4"           •XX014         14.30         140         117           •XX014         14.30         117         3/4"           •XX014         14.30         117         3/4"           •XX014         17.20         117         3/4"           •XX014         15.20         58         7/117           •XX014         15.20         360         117           •XX015         30.60         117         1""           •XX014         15.20         360         117           •XX015         30.60         117         1""           •XX014         11.80         97         1""           •XX015         30.60         117         1-1/4" <th></th> <th></th>					
	CD3T 0558-XX014	5.90		58			
	CD3T 0597-XX014	9.90	1 000	97	E /0"	2/0"	
	CD3T 0512-XX014	11.90	1,000	117	5/0	3/0	
	CD3T 0514-XX014	14.30		140			
	CD3T 0519-XX014	19.50		191			
	CD3T 0629-XX014	4.25		29			
	CD3T 0658-XX014	8.55		58			
ns	CD3T 0697-XX014	14.30	1 000	97	2/4"	2/0"	
115	CD3T 0612-XX014	17.20	1,000	117	5/4	3/0	
	CD3T 0614-XX014	20.60		140			
	CD3T 0619-XX015	28.10		191			
	CD3T 0829-XX014	7.60		29			
	CD3T 0858-XX014	15.20		58			
	CD3T 0897-XX014	25.40	260	97	4"	2/0"	
	CD3T 0812-XX015	30.60	300	117	I	3/0	
	CD3T 0814-XX015	36.70		140			/8"
	CD3T 0819-XX015	50.00		191			
	CD3T 1029-XX014	11.80		29		2/0"	
	CD3T 1058-XX014	$\begin{array}{c ccccccccccccccccccccccccccccccccccc$					
	CD3T 1097-XX018	39.70	210	97	1 1/4"		
	CD3T 1012-XX018	47.90	210	117	1-1/4	1/0"	
	CD3T 1014-XX018	57.30		140		1/2	
	CD3T 1019-XX018	78.20		191			
	CD3T 1229-XX014	17.10		29		2/0"	
Stool	CD3T 1258-XX015	34.20		58		3/0	
Steel,	CD3T 1297-XX018	57.20	105	97	1 1/0"		
tc.	CD3T 1212-XX018	69.00	190	117	1-1/2	1/0"	
	CD3T 1214-XX018	82.50		140		1/2	
	CD3T 1219-XX018	112.00		191			









Series 2000 Duplex

#### Features:

Flow Capacity 0 – 224 GPH
Pressure up to 1,800 PSI
Metering Accuracy +/- 1%
10:1 turndown via Stroke Length
Viscosities up to 100,000 cps
Internal Hydraulic Relief Valve
Modular Design with Multiple Option
Tubular Diaphragm for abrasives
Duplex for twice the flow
115 / 230 / 460 V AC, 1 Ph / 3 Ph
12 / 24 / 90 / 180 V DC
TEFC, TENV, Explosion Proof

The Gold Standard in Metering Pump Technology

#### **Controls:**

Manual (standard)
Electronic (ECCA option)
Pneumatic

#### **Materials of Construction:**

Liquid End Options include 316 St. Steel, Alloy 20, Hastelloy C, PVC, PVDF etc.
Diaphragm in PTFE



#### Features:

Flow Capacity 0 – 964 GPH
Pressure up to 700 PSI
Metering Accuracy +/- 1%
10:1 turndown via Stroke Length
Viscosities up to 100,000 cps
Internal Hydraulic Relief Valve
Modular Design with Multiple Options
Tubular Diaphragm for abrasives
Duplex for twice the flow
115 / 230 / 460 V AC, 1 Ph / 3 Ph
12 / 24 / 90 / 180 V DC
TEFC, TENV, Explosion Proof

#### Controls:

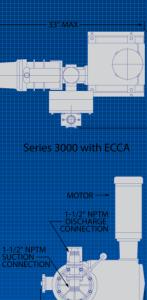
Manual (standard)
Electronic (ECCA option)
Pneumatic

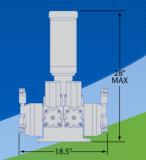
#### Materials of Construction:

Liquid End Options include 316 St. Steel, Alloy 20, Hastelloy C, PVC, PVDF etc.
Diaphragm in PTFE

## Series 3000 – Features & Range

Model Number <sup>4</sup>	Flow	Press.	Speed	Plunger	Conn.	
	GPH	psig	SPM	Diam.	NPT	
CNIT 0829-0X018	15.9		29			
CNIT 0858-0X018	31.9		58			
CNIT 0888-0X018	48.4	675	88	1"	1/2"	
CNIT 0812-0X018	64.4		117			
CNIT 0814-0X018	77.1		140			
CNIT 1029-0X018	25.0		29			
CNIT 1058-0X018	50.0		58			
CNIT 1088-0X018	75.7	405	88	1-1/4"	1/2"	
CNIT 1012-0X018	100		117			
CNIT 1014-0X018	120		140			
CNIT 1229-0X018	35.9		29			
CNIT 1258-0X018	71.8		58		1/2"	
CNIT 1288-0X018	109	285	88	1-1/2"	1/2	
CNIT 1212-0X018	145		117			
CNIT 1214-0X01A	173		140		1-1/2"	
CNIT 1429-0X018	48.9		29			
CNIT 1458-0X018	97.8		58		1/2'	
CNIT 1488-0X018	148	180	88	1-3/4"		
CNIT 1412-0X01A	197		117		1-1/2"	
CNIT 1414-0X01A	236		140		1-1/2	
CNIT 1629-0X018	63.9		29		1/2"	
CNIT 1658-0X018	128		58		1/2	
CNIT 1688-0X01A	194	130	88	2"		
CNIT 1612-0X01B	258		117		1-1/2"	
CNIT 1614-0X01B	308		140			
CNIT 1829-0X018	80.0		29		1/2"	
CNIT 1858-0X018	161		58		1/2	
CNIT 1888-0X01A	245	95	88	2-1/4"		
CNIT 1812-0X01B	326		117		1-1/2"	
CNIT 1814-0X01C	390		140			
CNIT 2029-0X018	100		29		1/2"	
CNIT 2058-0X01A	200		58			
CNIT 2088-0X01B	300	75	88	2-1/2"	1-1/2"	
CNIT 2012-0X01C	400		117		1-1/2	
CNIT 2014-0X01C	482		140			





Series 3000 Duplex

## Series 4000 – Features & Range

#### Features:

Flow Capacity 0 – 3,500GPH
Pressure up to 3,500 PSI
Metering Accuracy +/- 1%
10:1 turndown via Stroke Length
Viscosities up to 100,000 cps
Internal Hydraulic Relief Valve
Modular Design with Multiple Options
Tubular Diaphragm for abrasives
Duplex for twice the flow
115 / 230 / 460 V AC, 1 Ph / 3 Ph
12 / 24 / 90 / 180 V DC

lauFlow

The Gold Standard in Metering Pump Technology

•TEFC, TENV, Explosion Proof

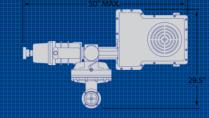
#### **Controls:**

Manual (standard)
Electronic (ECCA option)
Pneumatic

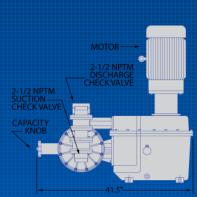
#### **Materials of Construction:**

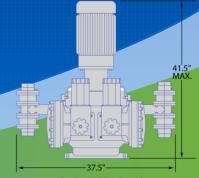
Liquid End Options include 316 St. Steel, Alloy 20, Hastelloy C, PVC, PVDF etc.
Diaphragm in PTFE

Model Number <sup>4</sup>	Flow	Press.	Speed	Plunger	Conn.
	GPH	psig	SPM	Diam.	NPT
GNIT 0744-BC01A	22.0		44		
GNIT 0770-BC01A	36.0	3,500	70	7/8"	1"M
GNIT 0788-BC01A	45.0	3,500	88	110	I IVI
GNIT 0714-BC01A	72.0		140		
GNIT 0944-BC01A	38.0		44		
GNIT 0970-BC01A	61.0	2,000	70	1-1/8"	1"M
GNIT 0988-BC01A	77.0	2,000	88	1-1/0	I IVI
GNIT 0914-BC01A	123		140		
GNIT 1344-BC01F	79.0		44		
GNIT 1370-BC01F	126.0	1,000	70	1-9/16"	2-1/2"
GNIT 1388-BC01F	158	1,000	88	1-9/10	Z-1/Z
GNIT 1314-BC01F	253		140		
GNIT 2044-BC01F	210.0		44		
GNIT 2070-BC01F	335.0	370	70	2-1/2"	2-1/2"
GNIT 2088-BC01F	421	570	88	2-1/2	2-1/2
GNIT 2014-BC01F	671		140		
GNIT 2444-BC01H	300.0		44		
GNIT 2470-BC01H	480	265	70	- 3"	4"
GNIT 2488-BC01H	610	205	88	5	4
GNIT 2414-BC01H	970		140		
GNIT 3244-BC01H	550.0		44		
GNIT 3270-BC01H	880	160	70	4"	4"
GNIT 3288-BC01H	1110	100	88	4	4
GNIT 3214-BC01H	1765		140		



Series 4000 with ECCA





Series 4000 Duplex

## Series 900 – Features & Range

#### Features:

Flow Capacity 0 – 3.25 GPH
Pressure up to 3,000 PSI
Metering Accuracy +/- 1%
10:1 turndown via Stroke Length
Viscosities up to 100,000 cps
Internal Hydraulic Relief Valve
Modular Design with Multiple Options
Duplex for twice the flow
115 / 230 / 460 V AC, 1 Ph / 3 Ph
12 / 24 / 90 / 180 V DC
TEFC, TENV, Explosion Proof

auFlow

The Gold Standard in Metering Pump Technology

#### **Controls:**

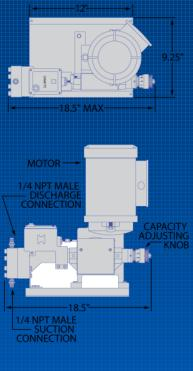
•Manual (standard)

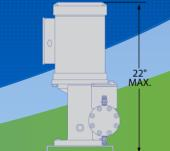
- •Electronic (ECCA option)
- •Pneumatic

#### Materials of Construction:

Liquid End Options include 316 St. Stee Alloy 20, Hastelloy C, PVC, PVDF etc.
Diaphragm in PTFE

	Model Number <sup>1</sup>	Flow	Press.	Speed	Plunger	Connection
	Model Number	(GPH)	(psig)	(SPM)	Diameter	(NPT)
ŧ	DM3T1929-0X013	0.14		29		
	DM3T1958-0X013	0.28		58		
	DM3T1997-0X013	0.47	3.000	97	3/8"	1/4" MNPT
	DM3T1912-0X013	0.56	0,000	117		
	DM3T1914-0X013	0.67		140		
	DM3T1917-0X013	0.82		170		
	DM3T2529-0X013	0.24		29	9/16"	
	DM3T2558-0X013	0.49	3,000	58		
	DM3T2597-0X013	0.82		97		3/8" MNPT
	DM3T2512-0X013	1.00		117		
	DM3T2514-0X013	1.19		140		
	DM3T2517-0X013	1.44		170		
	DM3T2529-0X013	0.55		29		
	DM3T25258-0X013	1.10		58		
	DM3T2597-0X013	1.86	3,000	97	3/4"	3/8" MNPT
	DM3T2512-0X013	2.24		117		
	DM3T2514-0X013	2.69		140		
(	DM3T2517-0X013	3.25		170		








## **AquFlow Pump Specs / Dims**

• Pump Data Sheet – Generic. May be specific on request.

- Dimensional Drawings in .pdf or in .dwg or Autocad
- Test Record upon request
- Another API-675 compliant test sheet available when requested with the original order.
- Material Certs upon request
- PMI test certification



Pump Spare Parts / Kits:

Weight: 85 Lbs.

Suction & Discharge Connections H: 1/2" NPT

Part/Kit#	Qty/unit	Description	Part/Kit#	Qty/unit	Description
		Diaphragm			Plunger set (≥2000 Series inc. bearing)
		Diaphragm Head			Gear set including bearings
		Check Valve Assembly Suction			Pressure Chamber (≥2000 Series)
		Check Valve Assembly Discharge			
		Contour Plate			
		O-Ring set			
		Capacity Adjuster / Micrometer set			

G

Safety Warning: Please read the specifications carefully before selection of a pump. Do not start installing or repairing the pump without thoroughly reading instructions. Pressure devices (pumps) and electrical motors can cause injury if handled incorrectly! Contact us for all pump related questions and any sales & support issues. Phone: (949)-757-1753 E-mail: sales@aquflow.com

### AquFlow Options – Duplex = 2 x Flow

• Duplex Version uses two liquid ends to double the flow capacity

•The two heads can be controlled independently to get better capacity control

• The Horse Power of the motor increases but does not double.

• Hence it is more efficient with lower energy consumption

• Can use two different materials for the two liquid ends

Ideal for mixing two different liquids





# AquFlow AquFlow Options – Tubular Diaphragm

- Clear liquid path for slurries
- Clog resistant design
- Flow through design for sanitary applications
- Available in corrosion resistant material





### **AquFlow Options – Leak Detection**

Two types of leak detection – Conductivity & Vacuum

 In Conductivity type a probe is mounted in the intermediate chamber between the two diaphragms filled with non-conductive fluid.
 When the conductive fluid is introduced in the chamber due to diaphragm leak the probe triggers the relay which can be wired to sound and alarm and / or shut off the pump.

In Vacuum type leak detection system the two special Teflon diaphragms are held together under vacuum and separated by a metallic intermediate ring. It includes vacuum tubing, vacuum gauge and Vacuum switch.
When the diaphragm fails the vacuum switch triggers a signal which can sound alarm or shut down the pump. This is also a good option for non-conductive liquids.



### **Options – ECCA - Electronic Control**

• ECCA – Electronic Capacity Control Actuator

• Automatic and Remote Control of the pump stroke length using a 4-20mA signal

• Accepts the instrument signal directly at the pump eliminating the need for external control box.

- Manual Over ride available
- Nema 4X standard enclosure
- Nema 7 optional

• ECCA can be supplied only on one side for Duplex 1000 and 2000 Series pumps due to space limits.

• ECCA can be on both sides for a Duplex 3000 and Duplex 4000 Series pumps







### **Options – Pneumatic Stroke Actuator**

- This is used in places where electric or electronic signal is not used.
- The stroke of the pump is adjusted by the instrument air signal instead of electric one
- The pump stroke can be adjusted remotely
- The air signal range is usually 3-15 psi or 3-27 psi and is factory set

## **Options – Variable Frequency Drive**

AC and DC Speed Controllers

The Gold Standard in Metering Pump Tech

- Manual or 4-20mA remote signal
- Tachometer Feedback optional
- Due to the loss of torque below 50% speed for the motor a higher HP motor is suggested.
- Shunt wound motors preferred
- Electronic Overload Protection
- Diagnostic LEDs
- Up to 200% Starting Torque (AC)





### **AquFlow Options - Other**

- Double Ball Check Valves
- •Tungsten Carbide Check Valve Balls
- Double Diaphragm pump heads
- High Suction Lift Diaphragm Pump Head
- Remote Diaphragm Pump Head
- Explosion Proof Motors
- AC, DC, 1 Phase, 3 Phase
- With or Without Motor
- Air or Hydraulic Drive Motor
- Flange Liquid Connections





### **AquFlow Pump Model Code**

8 = 7/8"

D = 2"

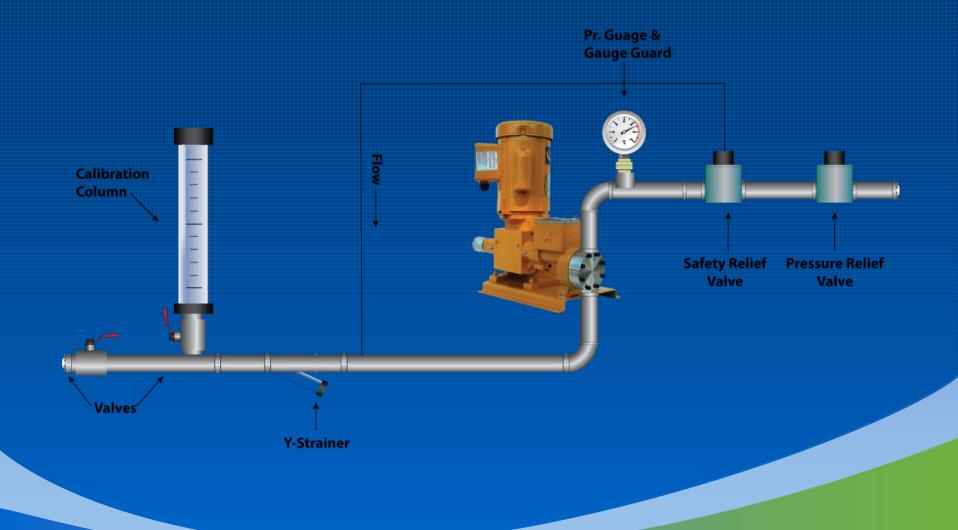
#### AquFlow (formerly Hydroflo)Hydraulic Metering Pump Model Code

#### AAA B CC or CCC DD - EE FF G

AAA :	AquFlow pump series id	entifier	DD:	Strokes Per I	Minute	
	Series 1000 - CJ4 (standa	rd), CA4, CJ3, etc.		29 = 29 SPM		
	Series 2000 - CD3 (Stand	ard), CR3, CQ3, CL3 etc.		44 = 44 SPM		
	Series 3000 - CNI (Standa			58 = 58 SPM		
	Series 4000 - GNI (Standa	ard), GMI etc.		88 = 88 SPM		
				97 = 97 SPM		
В:	Main pumping element			12 = 117 SPN	4	
	T = Single PTFE disc diap	-		14 = 140 SPN	4	
	W = Double PTFE disc dia	aphragm		17 = 170 SPN	4	
	A = Single Hypalon Tube			19 = 190 SPN	4	
	B = Single Viton Tube					
			EE:	•	laterial (Diaphra	gm Head, Valve
CC or CCC :	Plunger Diameter			04 = 316 Stai		
	Series 1000:	Series 3000:		05 = Alloy 20		
	38 = 3/8"	08 = 1"		06 = Hastello	ny C	
	58 = 9/16"	10 = 1 - 1/4"		08 = PVC		
	75 = 3/4"	12 = 1-1/2"		0A = Kynar (F	PVDF)	
	87 = 7/8"	14 = 1-3/4"	_			
	113 = 1-1/8"	16 = 2"	FF:	Configuratio		
	162 = 1-5/8"	18 = 2-1/4"		01 = Simplex Manual Adjustment		
		20 = 2-1/2"			Manual Adjustme	
					Pneumatic Adjus	
	Series 2000:	Series 4000:			Pneumatic Adjust	
	05 = 5/8"	07 = 7/8"			Electronic (4-20	
	06 = 3/4"	09 = 1 - 1/8"		06 = Duplex	Electronic (4-20m	nA) Adjustment
	08 = 1"	13 = 1-9/16"				
	10 = 1-1/4"	20 = 2-1/2"	G:	Valve Ball Si		5 3 4 /41
	12 = 1-1/2"	24 = 3"		4 = 3/8"	9 = 1"	E = 2 - 1/4''
		32 = 4"		5 = 1/2"	A = 1-1/4"	F = 2-1/2"
				6 = 5/8"	B = 1-1/2"	G = 3"
				7 = 3/4"	C = 1-3/4"	H = 4"



### **Typical AquFlow Pump Installation**





## **Markets - Applications**

#### Water and Wastewater Treatment

-Disinfectants like Sodium / Calcium Hypochlorite -pH balancing by injecting Sulfuric acid

- -Coagulants like Alum
- -Softeners like lime slurries
- -Potassium permanganate for Mn and Iron removal
- -Injecting Polymers
- -Odor control chemicals
- -Copper Sulfate for algae control
- -Caustic soda for metal and cyanide removal
- -Ferric Chloride for coagulation










## **Markets - Applications**

#### Agriculture:

-Fertigation (Adding Fertilizer to Irrigation water lines)
-Chemigation (pesticides and weed control chemicals)
-Acid pumping for pH balance
-Chlorine addition
-Fumigation





## AquFlow The Gold Standard in Metering Pump Technology

## **Markets - Applications**

#### Oil and Gas:

-Injecting Corrosion Inhibitors
-Pumping caustic to adjust pH of sour gas or crude oil
-Sludge inhibitors for fuel oils
-Additives for bacteria control of water in well flooding
-Sampling jet fuels, gasoline etc. for analysis
-Desalting of crude by chemicals
-Pumping metal deactivators
-Antiknock additives
-Metering acid for polymerization
-Lubricants for gas lines
-Color additives for gasolene





## AquFlow The Gold Standard in Metering Pump Technology

## **Markets - Applications**

#### Oil and Gas:

-Injecting Corrosion Inhibitors
-Pumping caustic to adjust pH of sour gas or crude oil
-Sludge inhibitors for fuel oils
-Additives for bacteria control of water in well flooding
-Sampling jet fuels, gasoline etc. for analysis
-Desalting of crude by chemicals
-Pumping metal deactivators
-Antiknock additives
-Metering acid for polymerization
-Lubricants for gas lines
-Color additives for gasolene







## **Markets - Applications**

#### **Food Processing**

-Food and Dairy -Mixing Ingredients -Coatings and flavorings for cereals -Oil additions to peanuts -Adding Preservatives -Flavouring oils to flour, cake and pie mixes -Metering Vitamins to milk and other foods -Pet Food and Cattle Feed -Metering ingredients, vitamins -Pumping hormones to feed -Metering additives, flavors and colors to syrups -Breweries and Distilleries -Water conditioning -pH balance -Diamtomaceous earth (filtering) -Aging chemicals -Froth inhibitors -Sulfurin Acid Boiler water conditioning







### **Markets - Applications**

#### **Other Markets**

-Paints and Dyes -Fireproofing -Mining -Pulp and Paper -Boiler Feed -Car Wash -Warewash









#### Legacy of Proven Excellence in Design

-Founded on the principle of design improvement

- -Longevity lasting decades
- -User Loyalty once they see the superiority
- -Record of every pump built since 1970s

#### **Customer Centric Organization**

-Small customer focused company -Ability to truly build a pump around customer application -Expediting orders with no extra cost to the customer -Quick decision making without the corporate bureaucracy -Corporate commitment with additional resources

#### **Quality Processes**

- -Proven processes have been reinforced and improved
- -Empowered workers to put quality first
- -Thorough testing and record keeping for traceability





### **IFlow** Series 2000 Major Components (The Guts)



Aqu

The Gold Standard in Metering Pump Technology









Watch AquFlow Build and pack a Series 3000 pump in 2 minutes

#### CLICK TO VIEW VIDEO



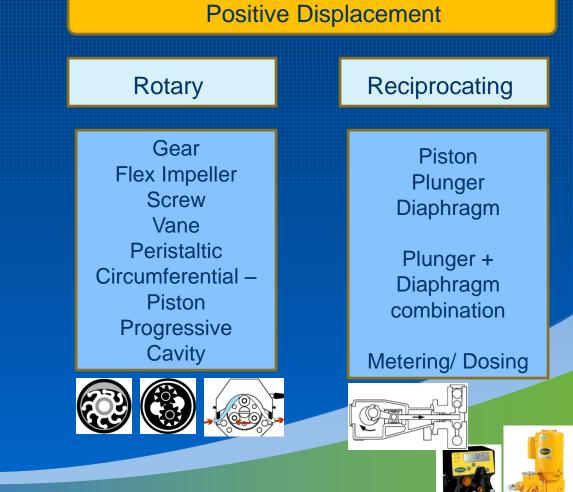
## **Pump Types By Design & Construction**

#### Pump Design Types

#### Centrifugal

Sealed Centrifugal Seal-less – Mag Drive Regenerative Turbine Canned Motor







## **Pump Application Categories**

There are 3 Major Categories that Pumps Applications Fall under

1. Liquid Transfer: This is the most common type where the basic criteria is to move a certain volume of liquid from point A to point B as quickly as possible

2. Liquid Recirculation: Here the volume of the liquid stays constant and it is moved in a loop. Common for cooling applications.

3. Liquid Spraying / Injection: The liquid is forced through a fine orifice or nozzle to atomize it or inject it in a higher pressure container.

4. Liquid Metering or Dosing: This is a more demanding application where the pump has to dispense liquid at a constant volume consistently with very little variance over time < 1%



#### Not Every Pump Can be a Metering Pump

Metering Pumps have an accuracy and repeatability of +/- 1% for the liquid volume it puts out in a given time. This is maintained by designing the pumping element and pumping path to have the least amount of slip, flexibility, deflection, compressibility etc. all of which contribute towards the change in volume. API 675 demands that accuracy.

Centrifugal Pumps – No Brainer these pumps are not positive displacement and have variability well above 15-20%

Gear Pumps – These are Positive displacement pumps but they have to have some slip between the gears and between the gears and housings. Flow Variability is generally above 4-5%. Their efficiency drops with life as wear happens and adds to clearance.

Peristaltic Pumps – By design the tube will have to be flexible so it can be squeezed between the rollers. Besides being capable of only low pressures these pumps can be very expensive as they require frequent changing of tube which wears often. Variance > 5%

AODD Pumps – The diaphragm in these pumps flexes resulting in variance in flow greater than 8-10%

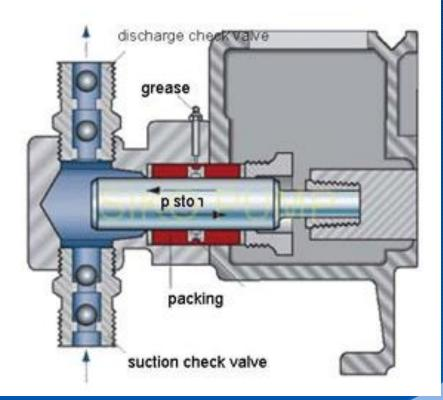


# AquFlow Metering Pump Technologies – Piston / Plunger

Simplest Design

The Gold Standard in Metering Pump Techn

- Metal Piston in contact with Process liquid
- Contamination with grease
- Packaging corrosion, wear and replacement
- Low Flow High Pressure








## Pump Tech – Mechanical Diaphragm

- Diaphragm attached directly to piston
- Rolling diaphragm or stretching diaphragm
- Causes stress on the diaphragm
- Limited diaphragm life
- Not good for high pressure
- Difficult to maintain with numerous parts in the assembly
- Less Durable and less expensive than Hydraulic diaphragm type.

#### **Reciprocating Motion**



-Rolling PTFE diaphragm

## Pump Tech – Solenoid Diaphragm

- Diaphragm attached directly to piston
- Reciprocating motion due to solenoid
- Rolling diaphragm or stretching diaphragm
- Causes stress on the diaphragm
- Limited diaphragm life
- Not good for high pressure
- Less Durable and less expensive than Hydraulic diaphragm type.
- Low flow and low pressure applications



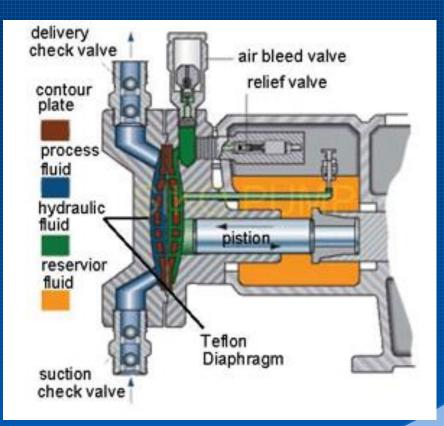


## Pump Tech – Hydraulic Diaphragm

- Evolved Design to eliminate, reduce weakness
- Diaphragm has equal pressure on both sides always, called "Hydraulic Balanced Diaphragm"
- Contour plates on each side controls motion
- More accurate and consistent
- Very long Mean Time Between Failure > Years
- Virtually Maintenance Free

The Gold Standard in Metering Pump Tech

- Added safety feature Internal Relief Valve
- More expensive to buy and less expensive to own







#### For more information Call 1-949-757-1753, Email – <u>sales@aquflow.com</u> or visit <u>www.aquflow.com</u>

**Thank You!** 



quillos